

AsciiDoc Syntax Quick Reference

Dan Allen, Sarah White

Version {project-version}, 2020-01-09

Table of Contents

About
1. Paragraphs
2. Formatted Text
3. Document Header
4. Section Titles (Headings)
5. Include Files
6. Horizontal Rules and Page Breaks
7. Lists
8. Links
9. Images
10. Videos
11. Source Code
12. More Delimited Blocks
13. Block Id, Role and Options
14. Comments
15. Tables
16. UI Macros
17. Attributes and Substitutions
18. Text Replacement
19. Escaping Text
20. Table of Contents (ToC)
21. Bibliography
22. Footnotes
23. Markdown Compatibility
24. User Manual and Help

Version {project-version} 2020-01-09 :revealjs_customtheme: themes/css/revealzenika-thailand-shirt.css

About

AsciiDoc is a lightweight markup language for authoring notes, articles, documentation, books, web pages, slide decks and man pages in plain text.

This guide is a quick reference for the common AsciiDoc document and text formatting markup.



These examples focus on the output generated by the HTML backend. AsciiDoc produces complementary output when generating PDF, EPUB, and DocBook.

1. Paragraphs

Normal

Paragraphs don't require any special markup in AsciiDoc. A paragraph is just one or more lines of consecutive text.

To begin a new paragraph, separate it by at least one blank line. Newlines within a paragraph are not displayed.

Paragraphs don't require any special markup in AsciiDoc. A paragraph is just one or more lines of consecutive text.

To begin a new paragraph, separate it by at least one blank line. Newlines within a paragraph are not displayed.

Line breaks

Rubies are red, + Topazes are blue.

[%hardbreaks] Ruby is red. Java is black.

Rubies are red, Topazes are blue.

Ruby is red. Java is black.

Literal

A normal paragraph.

A paragraph offset by at least one space becomes a literal paragraph. All lines in a literal paragraph must be adjacent.

A literal paragraph is displayed as preformatted text. The text is shown in a fixed-width font. Spaces and newlines, like the ones in this sentence, are preserved.

Another normal paragraph.

A normal paragraph.

A paragraph offset by at least one space becomes a literal paragraph. All lines in a literal paragraph must be adjacent.

A literal paragraph is displayed as preformatted text. The text is shown in a fixed-width font. Spaces and newlines, like the ones in this sentence, are preserved.

Another normal paragraph.

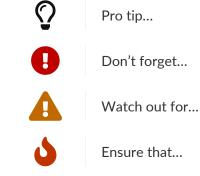
Admonition

```
NOTE: An admonition paragraph draws the reader's attention to
auxiliary information.
Its purpose is determined by the label
at the beginning of the paragraph.
Here are the other built-in admonition types:
TIP: Pro tip...
IMPORTANT: Don't forget...
WARNING: Watch out for...
CAUTION: Ensure that...
```



An admonition paragraph draws the reader's attention to auxiliary information. Its purpose is determined by the label at the beginning of the paragraph.

Here are the other built-in admonition types:



Don't forget...

Ensure that...



You can also create admonition blocks.

Lead paragraph

[.lead] This text will be styled as a lead paragraph (i.e., larger font). This text will be styled as a lead paragraph (i.e., larger font).



The default Asciidoctor stylesheet automatically styles the first paragraph of the preamble as a lead paragraph.

More Paragraph, Admonition and Literal Block Examples

See these sections in the Asciidoctor User Manual for more information and examples.

- Paragraphs
- Literal Text and Blocks
- Admonitions

2. Formatted Text

Bold, Italic, and Monospace

```
*bold phrase* & **char**acter**s**
_italic phrase_ & __char__acter__s__
*_bold italic phrase_* & **__char__**acter**__s__**
`monospace phrase` & ``char``acter``s``
`*monospace bold phrase*` & ``**char**``acter``**s**``
`_monospace italic phrase_` & ``__char__``acter``__s__``
`*_monospace bold italic phrase_*` &
``**__char__**``acter``**__s__**``
```

bold phrase & characters

italic phrase & characters

bold italic phrase & characters

monospace phrase & characters

monospace bold phrase & characters

monospace italic phrase & characters

monospace bold italic phrase & characters

Marks and Custom Styling

Werewolves are allergic to #cassia cinnamon#. Did the werewolves read the [.small]#small print#? Where did all the [.underline]#cores# run off to?

We need [.line-through]#ten# make that twenty VMs.

[.big]##O##nce upon an infinite loop.

Werewolves are allergic to cassia cinnamon.

Did the werewolves read the small print?

Where did all the cores run off to?

We need ten make that twenty VMs.

Once upon an infinite loop.

Superscript and Subscript

^super^script phrase

~sub~script phrase

^{super}script phrase

subscript phrase

Curved Quotation Marks and Apostrophes (Smart Quotes)

"`double curved quotes`"

'`single curved quotes`'

Olaf's desk was a mess.

All of the werewolves`' desks were a mess.

Olaf had been with the company since the `'60s.

"double curved quotes"

'single curved quotes'

Olaf's desk was a mess.

All of the werewolves' desks were a mess.

Olaf had been with the company since the '60s.

More Text Formatting Examples

See these sections in the Asciidoctor User Manual for more information and examples.

- Bold and Italic Formatting
- Quotation Marks and Apostrophes
- Subscript and Superscript
- Monospace Formatting
- Custom Styling with Attributes
- Passthrough Macros

3. Document Header



A header is optional.



The header may not contain blank lines and must be offset from the content by at least one blank line.

Title only

```
= My Document's Title
```

My document provides...

Title and author line

```
= My Document's Title
Doc Writer <doc.writer@asciidoctor.org>
```

My document provides...



Asciidoctor allows multiple authors in the author line. Use the semi-colon character to separate each author.

Title, author line and revision line

```
= My Document's Title
Doc Writer <doc.writer@asciidoctor.org>
v1.0, 2014-01-01
```

My document provides...



You cannot have a revision line without an author line.

Document header with attributes

```
= My Document's Title
Doc Writer <doc.writer@asciidoctor.org>
v1.0, 2018-04-11
:toc:
:imagesdir: assets/images
:homepage: https://asciidoctor.org
```

My document provides...

4. Section Titles (Headings)

Article doctype

= Document Title (Level 0)
== Level 1 Section Title
=== Level 2 Section Title
==== Level 3 Section Title
===== Level 4 Section Title
=== Another Level 1 Section Title

Document Title (Level 0)

Level 1 Section Title

Level 2 Section Title

Level 3 Section Title

Level 4 Section Title

Level 5 Section Title

Another Level 1 Section Title



When using the article doctype (the default), you can only have one level-0 section title (i.e., the document title) and it must be in the document header.



The number of equal signs matches the heading level in the HTML output. For example, *Section Level 1* becomes an <h2> heading.

Book doctype

- = Document Title (Level 0)
- == Section Level 1
- === Section Level 2
- ==== Section Level 3
- ===== Section Level 4
- ====== Section Level 5
- = Section Level 0

Document Title (Level 0)

Section Level 1

Section Level 2

Section Level 3

Section Level 4

Section Level 5

Section Level 0

Explicit id

```
[#primitives-nulls]
== Primitive types and null values
```

Section anchors and links (Asciidoctor only)

sectanchors

When this document attribute is set, a section icon anchor appears in front of the section title.

sectlinks

When this document attribute is set, the section titles become self-links. This enables a reader to bookmark the section.



Section title anchors depend on the default Asciidoctor stylesheet to render properly.

5. Include Files

Document parts

= Reference Documentation Lead Developer This is documentation for project X. include::basics.adoc[] include::installation.adoc[] include::example.adoc[]



Asciidoctor does not insert blank lines between adjacent include statements to keep the content separated. Be sure to add a blank line in the source document to avoid unexpected results, such as a section title being swallowed.

Include content from a URI

include::https://raw.githubusercontent.com/asciidoctor/asciidoctor/master/README.adoc[]



Including content from a URI is potentially dangerous, so it's disabled if the safe mode is SECURE or greater. Assuming the safe mode is less than SECURE, you must also set the allow-uri-read attribute to permit Asciidoctor to read content from a URI.

6. Horizontal Rules and Page Breaks

Horizontal rule

...

Page break

<<<

7. Lists

Unordered, basic

- * Edgar Allen Poe
- * Sheri S. Tepper
- * Bill Bryson
 - Edgar Allen Poe
 - Sheri S. Tepper
 - Bill Bryson

Unordered, basic (alt)

- Edgar Allen Poe
- Sheri S. Tepper
- Bill Bryson
 - Edgar Allen Poe
 - Sheri S. Tepper
 - Bill Bryson



A blank line is required before and after a list to separated it from other blocks.



You can force two adjacent lists apart by inserting a blank line followed by a line comment after the first list. The convention is to use //- as the line comment to provide a hint to other authors that it's a list divider.

Unordered, max nesting

* level 1 ** level 2 *** level 3 **** level 4 ***** level 5 * level 1

- level 1
 - level 2
 - level 3
 - level 4
 - level 5

```
    level 1
```



The unordered list marker can be changed using block styles.

Ordered, basic

- . Step 1 . Step 2
- . Step 3
 - 1. Step 1
 - 2. Step 2
 - 3. Step 3



You can choose to include an ordinal in front of each list marker, but they have to be in sequence.

Ordered, nested

. Step 1 . Step 2 .. Step 2a .. Step 2b . Step 3

- 1. Step 1
- 2. Step 2
 - a. Step 2a
 - b. Step 2b
- 3. Step 3

Ordered, max nesting

. level 1
... level 2
... level 3
.... level 4
..... level 5
. level 1

1. level 1

a. level 2

i. level 3

A. level 4

I. level 5

2. level 1



For ordered lists, Asciidoctor supports numeration styles such as lowergreek and decimal-leading-zero.

Checklist

- * [*] checked
- * [x] also checked
- * [] not checked * normal list item
 - \square checked
 - \boxtimes also checked
 - \Box not checked

normal list item



Checklists can use font-based icons and be interactive.

Labeled, single-line

first term:: definition of first term
second term:: definition of second term

first term

definition of first term

second term

definition of second term

Labeled, multi-line

first term:: definition of first term second term:: definition of second term

first term

definition of first term

second term

definition of second term

Q&A

```
[qanda]
What is Asciidoctor?::
    An implementation of the AsciiDoc processor in Ruby.
What is the answer to the Ultimate Question?:: 42
```

1. What is Asciidoctor?

An implementation of the AsciiDoc processor in Ruby.

2. What is the answer to the Ultimate Question?

42

Mixed

```
Operating Systems::
 Linux:::
   . Fedora
     * Desktop
   . Ubuntu
      * Desktop
     * Server
  BSD:::
    . FreeBSD
    . NetBSD
Cloud Providers::
  PaaS:::
    . OpenShift
    . CloudBees
  IaaS:::
   . Amazon EC2
```

Operating Systems

Linux

- 1. Fedora
 - Desktop
- 2. Ubuntu
 - Desktop
 - Server

BSD

- 1. FreeBSD
- 2. NetBSD

Cloud Providers

PaaS

- 1. OpenShift
- 2. CloudBees

laaS

1. Amazon EC2



Lists can be indented. Leading whitespace is not significant.

* Every list item has at least one paragraph of content, which may be wrapped, even using a hanging indent.
Additional paragraphs or blocks are adjoined by putting a list continuation on a line adjacent to both blocks. +
list continuation:: a plus sign (`{plus}`) on a line by itself
* A literal paragraph does not require a list continuation.
<pre>\$ gem install asciidoctor</pre>
* AsciiDoc lists may contain any complex content. + [cols="2", options="header"] === Application Language
AsciiDoc Python
Asciidoctor Ruby

• Every list item has at least one paragraph of content, which may be wrapped, even using a hanging indent.

Additional paragraphs or blocks are adjoined by putting a list continuation on a line adjacent to both blocks.

list continuation

|===

a plus sign (+) on a line by itself

• A literal paragraph does not require a list continuation.

\$ gem install asciidoctor

• AsciiDoc lists may contain any complex content.

Application	Language
AsciiDoc	Python
Asciidoctor	Ruby

8. Links

External

https://asciidoctor.org - automatic!

https://asciidoctor.org[Asciidoctor]

https://github.com/asciidoctor[Asciidoctor @ *GitHub*]

https://asciidoctor.org - automatic!

Asciidoctor

Asciidoctor @ GitHub

With spaces and special characters

link:++https://example.org/?q=[a b]++[URL with special characters]

link:https://example.org/?q=%5Ba%20b%5D[URL with special characters]

URL with special characters

URL with special characters

Windows path

link:\\server\share\whitepaper.pdf[Whitepaper]

Whitepaper

Relative

link:index.html[Docs]

Docs

Email and IRC

devel@discuss.arquillian.org

mailto:devel@discuss.arquillian.org[Discuss Arquillian]

mailto:devel-join@discuss.arquillian.org[Subscribe, Subscribe me, I want to join!]

irc://irc.freenode.org/#fedora

devel@discuss.arquillian.org

Discuss Arquillian

Subscribe

irc://irc.freenode.org/#fedora

Link with attributes (Asciidoctor only)

http://discuss.asciidoctor.org[Discuss Asciidoctor, role="external", window="_blank"]

http://discuss.asciidoctor.org[Discuss Asciidoctor^]

https://example.org["Google, Yahoo, Bing^", role="teal"]

Discuss Asciidoctor

Discuss Asciidoctor

Google, Yahoo, Bing



Links with attributes (including the subject and body segments on mailto links) are a feature unique to Asciidoctor. To enable them, you must set the linkattrs attribute on the document. When they are enabled, you must quote the link text if it contains a comma.

Inline anchors

[[bookmark-a]]Inline anchors make arbitrary content referenceable.

[#bookmark-b]#Inline anchors can be applied to a phrase like this one.#

anchor:bookmark-c[]Use a cross reference to link to this location.

[[bookmark-d,last paragraph]]The xreflabel attribute will be used as link text in the cross-reference link.

Inline anchors make arbitrary content referenceable.

Inline anchors can be applied to a phrase like this one.

Use a cross reference to link to this location.

The xreflabel attribute will be used as link text in the cross-reference link.

Internal cross references

See <<paragraphs>> to learn how to write paragraphs.

Learn how to organize the document into <<section-titles, sections>>.

See [paragraphs] to learn how to write paragraphs.

Learn how to organize the document into sections.

Inter-document cross references (Asciidoctor only)

Refer to <<document-b.adoc#section-b,Section B>> for more information.

See you when you get back from <<document-b#section-b,Section B>>!

9. Images

Images are resolved relative to the value of the imagesdir document attribute, which is empty by default. You are encouraged to make use of the imagesdir attribute to avoid hard-coding the common path to your images in every image macro.

The **imagesdir** attribute can be an absolute path, relative path, or base URL. When the image target is a URL or absolute path, the imagesdir prefix is *not* prepended.

Block 1/2

image::sunset.jpg[]



Block 2/2

.A mountain sunset
[#img-sunset]
[caption="Figure 1: ",link=https://www.flickr.com/photos/javh/5448336655]
image::sunset.jpg[Sunset,300,200]

image::https://asciidoctor.org/images/octocat.jpg[GitHub mascot]



Figure 1: A mountain sunset



Inline

Click image:play.png[Play, title="Play"] to get the party started.

Click image:pause.png[title="Pause"] when you need a break.

Click 🜔 to get the party started.

Click 🕕 when you need a break.



Two colons following the image keyword in the macro (i.e., image::) indicates a block image (aka figure), whereas one colon following the image keyword (i.e., image:) indicates an inline image. (All macros follow this pattern). You use an inline image when you need to place the image in a line of text. Otherwise, you should prefer the block form.

Inline image with positioning role

image:sunset.jpg[Sunset,150,150,role="right"] What a beautiful sunset!



What a beautiful sunset!



There are a variety of attributes available to position and frame images.

Embedded

= Document Title :data-uri:



When the data-uri attribute is set, all images in the document-including admonition icons-are embedded into the document as data URIs.

 \mathbf{O}

Instead of declaring the data-uri attribute in the document, you can pass it as a command-line argument using -a data-uri.

10. Videos

Block

video::video_file.mp4[]

video::video_file.mp4[width=640, start=60, end=140, options=autoplay]

Embedded Youtube video

video::rPQoq7ThGAU[youtube]

Embedded Vimeo video

video::67480300[vimeo]

 \mathbf{O}

You can control the video settings using additional attributes and options on the macro.

11. Source Code

Inline (monospace only)

Reference code like 'types' or 'methods' inline.

Reference code like types or methods inline.

Inline (literal)

Output literal monospace text such as `+{backtick}+` by enclosing the text in pluses, then again in backticks.

Output literal monospace text such as {backtick} by enclosing the text in pluses, then again in backticks.

Literal line

Indent the line one space to insert a code snippet

Indent the line one space to insert a code snippet

Literal block

```
....
error: The requested operation returned error: 1954 Forbidden search for defensive operations manual
absolutely fatal: operation initiation lost in the dodecahedron of doom
would you like to die again? y/n
....
```

error: The requested operation returned error: 1954 Forbidden search for defensive operations manual absolutely fatal: operation initiation lost in the dodecahedron of doom would you like to die again? y/n

Listing block with title, no syntax highlighting

```
.Gemfile.lock
----
GEM
remote: https://rubygems.org/
specs:
asciidoctor (1.5.6.1)
PLATFORMS
ruby
DEPENDENCIES
asciidoctor (~> 1.5.6.1)
----
```

Gemfile.lock

```
GEM
  remote: https://rubygems.org/
  specs:
    asciidoctor (1.5.6.1)
PLATFORMS
  ruby
DEPENDENCIES
  asciidoctor (~> 1.5.6.1)
```

Code block with title and syntax highlighting

```
.app.rb
[source,ruby]
----
require 'sinatra'
get '/hi' do
"Hello World!"
end
----
```

app.rb

```
require <mark>'sinatra</mark>'
```

```
get '/hi' do
"Hello World!"
end
```

Code block with callouts

```
[source,ruby]
----
require 'sinatra' // <1>
get '/hi' do // <2>
"Hello World!" // <3>
end
----
<1> Library import
<2> URL mapping
<3> HTTP response body
```

```
require 'sinatra' ①
get '/hi' do ②
    "Hello World!" ③
end
① Library import
② URL mapping
```

- 3 HTTP response body

Code block with non-selectable callouts

```
----
line of code // <1>
line of code # <2>
line of code ;; <3>
----
<1> A callout behind a line comment for C-style languages.
<2> A callout behind a line comment for Ruby, Python, Perl, etc.
<3> A callout behind a line comment for Clojure.
```

line of code ① line of code ② line of code ③

(1) A callout behind a line comment for C-style languages.

② A callout behind a line comment for Ruby, Python, Perl, etc.

③ A callout behind a line comment for Clojure.

XML code block with a non-selectable callout

```
[source,xml]
----
<section>
    <title>Section Title</title> <!--1-->
</section>
----
<1> The section title is required.
```

```
<section>
<title>Section Title</title> ①
</section>
```

1 The section title is required.

Code block sourced from file

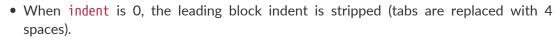
```
[source,ruby]
----
include::app.rb[]
----
```

Code block sourced from file relative to source directory

```
:sourcedir: src/main/java
[source,java]
----
include::{sourcedir}/org/asciidoctor/Asciidoctor.java[]
----
```

Strip leading indentation from source

```
[source,ruby,indent=0]
----
include::lib/document.rb[lines=5..10]
----
```



• When indent is > 0, the leading block indent is first stripped (tabs are replaced with 4 spaces), then a block is indented by the number of columns equal to this value.

Code block without delimiters (no blank lines)

```
[source,xml]
<meta name="viewport"
    content="width=device-width, initial-scale=1.0">
```

This is normal content.

<meta name="viewport" content="width=device-width, initial-scale=1.0">

This is normal content.

Enabling the syntax highlighter

Syntax highlighting is enabled by setting the **source-highlighter** attribute in the document header or passed as an argument.

:source-highlighter: pygments

The valid options are coderay, highlightjs, prettify, and pygments.

12. More Delimited Blocks

Sidebar

.AsciiDoc history

**** AsciiDoc was first released in Nov 2002 by Stuart Rackham. It was designed from the start to be a shorthand syntax for producing professional documents like DocBook and LaTeX. ****

AsciiDoc history

AsciiDoc was first released in Nov 2002 by Stuart Rackham. It was designed from the start to be a shorthand syntax for producing professional documents like DocBook and LaTeX.



Any block can have a title, positioned above the block. A block title is a line of text that starts with a dot. The dot cannot be followed by a space.

Example

```
.Sample document
====
Here's a sample AsciiDoc document:
[listing]
```

....
= Title of Document
Doc Writer
:toc:

```
This guide provides...
```

• • • •

The document header is useful, but not required.

Sample document

Here's a sample AsciiDoc document:

```
= Title of Document
Doc Writer
:toc:
```

This guide provides...

The document header is useful, but not required.

Admonition

Admonition		
[NOTE] ====		
An admonition bl	lock may contain complex content.	
.A list - one - two - three		
Another paragrap ====	bh.	
	An admonition block may contain complex content.	
	A list	
ſ	• one	
	• two	
	• three	
	Another paragraph.	

Admonition and callout icons

Asciidoctor can "draw" icons using Font Awesome and CSS.

To use this feature, set the value of the icons document attribute to font. Asciidoctor will then emit HTML markup that selects an appropriate font character from the Font Awesome font for each admonition block.

Icons can also be used inline and styled.

Blockquote

```
[quote, Abraham Lincoln, Address delivered at the dedication of the Cemetery at Gettysburg]
----
Four score and seven years ago our fathers brought forth
on this continent a new nation...
----
[quote, Albert Einstein]
A person who never made a mistake never tried anything new.
----
[quote, Charles Lutwidge Dodgson, 'Mathematician and author, also known as
http://en.wikipedia.org/wiki/Lewis_Carroll[Lewis Carroll]']
----
If you don't know where you are going, any road will get you there.
-----
```

Four score and seven years ago our fathers brought forth on this continent a new nation...
Abraham Lincoln, Address delivered at the dedication of the Cemetery at Gettysburg
A person who never made a mistake never tried anything new.
Albert Einstein
A person who never made a mistake never tried anything new.
If you don't know where you are going, any road will get you there.
Charles Lutwidge Dodgson, Mathematician and author, also known as Lewis Carroll

Abbreviated blockquote (Asciidoctor only)

"I hold it that a little rebellion now and then is a good thing, and as necessary in the political world as storms in the physical." -- Thomas Jefferson, Papers of Thomas Jefferson: Volume 11

I hold it that a little rebellion now and then is a good thing, and as necessary in the political world as storms in the physical.

- Thomas Jefferson, Papers of Thomas Jefferson: Volume 11

Air quotes: the best thing since fenced code blocks (Asciidoctor only)

[, James Baldwin] "" Not everything that is faced can be changed. But nothing can be changed until it is faced.

"" Not everything that is faced can be changed. But nothing can be changed until it is faced. ""

Open

```
--
An open block can be an anonymous container,
or it can masquerade as any other block.
--
[source]
--
puts "I'm a source block!"
--
```

An open block can be an anonymous container, or it can masquerade as any other block.

puts "I'm a source block!"

Custom substitutions

<dependency>

```
<groupId>org.asciidoctor</groupId>
    <artifactId>asciidoctor-java-integration</artifactId>
    <version>1.5.6.1</version>
</dependency>
```

13. Block Id, Role and Options

Traditional (longhand) markup method for assigning block id and role

[[goals]] [role="incremental"] * Goal 1 * Goal 2

Shorthand markup method for assigning block id and role (Asciidoctor only)

```
[#goals.incremental]
* Goal 1
* Goal 2
```



• To specify multiple roles using the shorthand syntax, separate them by dots.

• The order of id and role values in the shorthand syntax does not matter.

Traditional (longhand) markup method for assigning quoted text anchor (id) and role

[[free_the_world]][big goal]_free the world_

Shorthand markup method for assigning quoted text anchor (id) and role (Asciidoctor only)

[#free_the_world.big.goal]_free the world_

Role assigned to text enclosed in backticks

[.rolename]`monospace text`

Traditional (longhand) markup method for assigning block options

```
[options="header,footer,autowidth"]
|===
|Cell A |Cell B
|===
```

Shorthand markup method for assigning block options (Asciidoctor only)

```
[%header%footer%autowidth]
|===
|Cell A |Cell B
|===
```

14. Comments

Line

// A single-line comment.



Single-line comments can be used to divide elements, such as two adjacent lists.

Block

//// A multi-line comment.

Notice it's a delimited block. ////

15. Tables

Table with a title, three columns, a header, and two rows of content

```
.Table Title

===

Name of Column 1 Name of Column 2 Name of Column 3 1

Cell in column 1, row 1

Cell in column 2, row 1

Cell in column 3, row 1

Cell in column 1, row 2

Cell in column 2, row 2

Cell in column 3, row 2

===
```

Table Title

Name of Column 1	Name of Column 2	Name of Column 3
Cell in column 1, row 1	Cell in column 2, row 1	Cell in column 3, row 1
Cell in column 1, row 2	Cell in column 2, row 2	Cell in column 3, row 2

- ① Unless the **cols** attribute is specified, the number of columns is equal to the number of cell separator characters on the first (non-blank) line between the block delimiters.
- 2 When a blank line follows the first non-blank line, the cell in the first line get promoted to the table header.

Table with two columns, a header, and two rows of content

```
[%header,cols=2*] ①
|===
Name of Column 1
Name of Column 2
|Cell in column 1, row 1
|Cell in column 2, row 1
|Cell in column 1, row 2
|Cell in column 2, row 2
|===
```

Name of Column 1	Name of Column 2
Cell in column 1, row 1	Cell in column 2, row 1
Cell in column 1, row 2	Cell in column 2, row 2

① The * in the cols attribute is the repeat operator. It means repeat the column specification across the remaining of columns. In this case, we are repeating the default formatting across 2 columns. When the cells in the header are not defined on a single line, you must use the cols attribute to set the number of columns in the table and the %header option (or options=header attribute) to promote the first row to the table header.

Table with three columns, a header, and two rows of content

```
[cols="1,1,2", options="header"] (1)
.Applications
|===
|Name
|Category
|Description
|Firefox
Browser
|Mozilla Firefox is an open-source web browser.
It's designed for standards compliance,
performance, portability.
|Arquillian
|Testing
|An innovative and highly extensible testing platform.
Empowers developers to easily create real, automated tests.
===
```

Name	Category	Description
Firefox	Browser	Mozilla Firefox is an open-source web browser. It's designed for standards compliance, performance, portability.
Arquillian	Testing	An innovative and highly extensible testing platform. Empowers developers to easily create real, automated tests.

In this example, the cols attribute has two functions. It specifies that this table has three columns, and it sets their relative widths.

Table with column containing AsciiDoc content

```
[cols="2,2,5a"]
|===
|Firefox
|Browser
|Mozilla Firefox is an open-source web browser.
It's designed for:
* standards compliance
* performance
* performance
* portability
http://getfirefox.com[Get Firefox]!
|===
```

Firefox	Browser	Mozilla Firefox is an open-source web browser.
		It's designed for:
		standards compliance
		• performance
		• portability
		Get Firefox!

Table from CSV data

[%header,format=csv]	
===	
, Artist,Track,Genre	
Baauer,Harlem Shake,Hip Hop	
The Lumineers,Ho Hey,Folk Rock	

Artist	Track	Genre
Baauer	Harlem Shake	Нір Нор
The Lumineers	Но Неу	Folk Rock

Table from CSV data using shorthand (Asciidoctor only)

,=== Artist,Track,Genre	
Baauer,Harlem Shake,Hip Hop ,===	

Artist	Track	Genre
Baauer	Harlem Shake	Нір Нор

Table from CSV data in file

===	
include::customers.csv[]	
===	

Table from DSV data using shorthand (Asciidoctor only)

:=== Artist:Track:Genre	
Robyn:Indestructable:Dance :===	

Artist	Track	Genre
Robyn	Indestructable	Dance

Table with formatted, aligned and merged cells

```
[cols="e,m,^,>s", width="25%"]
|===
|1 >s|2 |3 |4
^|5 2.2+^.^|6 .3+<.>m|7
^|8
|9 2+>|10
|===
```

1	2 3	4
5		
8	6	
9	10	7

16. UI Macros



You **must** set the **experimental** attribute in the document header to enable these macros.

Keyboard shortcuts (inline kbd macro)

|=== |Shortcut |Purpose

|kbd:[F11] |Toggle fullscreen

|kbd:[Ctrl+T] |Open a new tab

|kbd:[Ctrl+Shift+N] |New incognito window

|kbd:[\]
|Used to escape characters

|kbd:[Ctrl+\]]
|Jump to keyword

|kbd:[Ctrl + +] |Increase zoom |===

Shortcut	Purpose
F11	Toggle fullscreen
Ctrl+T	Open a new tab
Ctrl+Shift+N	New incognito window
1	Used to escape characters
Ctrl+]	Jump to keyword
Ctrl++	Increase zoom

Menu selections (inline menu macro)

To save the file, select menu:File[Save].

Select menu:View[Zoom > Reset] to reset the zoom level to the default setting.

To save the file, select **File > Save**.

Select View > Zoom > Reset to reset the zoom level to the default setting.

Buttons (inline btn macro)

Press the btn:[OK] button when you are finished.

Select a file in the file navigator and click btn:[Open].

Press the $[o\kappa]$ button when you are finished.

Select a file in the file navigator and click [Open].

17. Attributes and Substitutions

Attribute declaration and usage

```
:url-home: https://asciidoctor.org
:link-docs: https://asciidoctor.org/docs[documentation]
:summary: Asciidoctor is a mature, plain-text document format for \
    writing notes, articles, documentation, books, and more. \
    It's also a text processor & toolchain for translating \
    documents into various output formats (i.e., backends), \
    including HTML, DocBook, PDF and ePub.
:checkedbox: pass:normal[{startsb}✔{endsb}]
Check out {url-home}[Asciidoctor]!
{summary}
Be sure to read the {link-docs} too!
{checkedbox} That's done!
```

Check out Asciidoctor!

Asciidoctor is a mature, plain-text document format for writing notes, articles, documentation, books, and more. It's also a text processor & toolchain for translating documents into various output formats (i.e., backends), including HTML, DocBook, PDF and ePub.

Be sure to read the documentation too!

[?] That's done!

Attribute assignment precedence (highest to lowest)

- Attribute passed to the API or CLI that does not end in @
- Attribute defined in the document
- Attribute passed to the API or CLI that ends in @
- Intrinsic attribute value (default values)



To make an attribute value that is passed to the API or CLI have a lower precedence than an assignment in the document, add an () symbol to the end of the attribute value.

Predefined attributes for character replacements ^{[1][2][3]}

Attribute name	Replacement text	Appearance
blank	nothing	
empty	nothing	
sp	single space	
nbsp		
zwsp ^[4]		
wj ^[5]	⁠	

Attribute name	Replacement text	Appearance
apos	'	I.
quot	"	"
lsquo	'	í
rsquo	'	3
ldquo	"	"
rdquo	"	33
deg	°	o
plus	+	+
brvbar	¦	1
vbar		
атр	ອamp;	&
lt	8lt;	<
gt	>	>
startsb	[[
endsb]]
caret	۸	^
asterisk	*	*
tilde	~	~
backslash	λ	١
backtick	`	`
two-colons		::
two-semicolons	;;	•• ? ?
срр	C++	C++

^[1] Some replacements are Unicode characters, whereas others are numeric character references (e.g., "). These character references are used whenever the use of the Unicode character could interfere with the AsciiDoc syntax or confuse the renderer (i.e., the browser). It's up to the converter to transform the reference into something the renderer understands (something both the man page and PDF converter handle).

^[2] Asciidoctor does not prevent you from reassigning predefined attributes. However, it's best to treat them as read-only unless the output format requires the use of a different encoding scheme. These attributes are an effective tool for decoupling content and presentation.

^[4] The Zero Width Space (ZWSP) is a code point in Unicode that shows where a long word can be split if necessary.

^[5] The word joiner (WJ) is a code point in Unicode that prevents a line break at its position.

Environment attributes

Attribute	Description	Example Value	
asciidoctor	Set if the current processor is Asciidoctor.		
asciidoctor-version	Asciidoctor version.	2.0.10	
backend	Backend used to create the output file.	html5	
basebackend	The backend value minus any trailing numbers. For example, if the backend is docbook5, the basebackend is docbook.	html	
docdate	Last modified date of the source document. ^[1,2]	2019-01-04	
docdatetime	Last modified date and time of the source document. ^[1,2]	2019-01-04 19:26:06 GMT+0000	
docdir	Full path of the directory that contains the source document.	/home/user/docs	
docfile	Full path of the source document.	/home/user/docs/usergu ide.adoc	
docfilesuffix	File extension of the source document, including the leading period. <i>Introduced in 1.5.6</i> .	.adoc	
docname	Root name of the source document (no leading path or file extension).	userguide	
doctime	Last modified time of the source document. ^[1,2]	19:26:06 GMT+0000	
doctype	Document type (article, book or manpage).	article	
docyear	Year that the document was last modified. ^[1,2]	2018	
embedded	Set if content is being converted to an embeddable document (body only).		
filetype	File extension of the output file name (without leading period).	html	
htmlsyntax Syntax used when generating the HTML output (html or xhtml).		html	
localdate	Date when the document was converted. ^[2]	2019-02-17	
localdatetime	localdatetime Date and time when the document was converted. ^[2]		
localtime	Time when the document was converted. ^[2]	19:31:05 GMT+0000	
localyear	Year when the document was converted. ^[2]	2018	
outdir	Full path of the output directory.	/home/user/docs/dist	
outfile	Full path of the output file.	/home/user/docs/dist/u serguide.html	
outfilesuffixFile extension of the output file (starting with a period) as determined by the backend (.html for html, .xml for docbook, etc.). (The value is not updated to match the file extension of the output file when one is specified explicitly). Safe to modify.		.html	

Attribute	Description	Example Value
safe-mode-level	Numeric value of the safe mode setting. (UNSAFE=0, SAFE=10, SERVER=10, SECURE=20).	20
safe-mode-name	Textual value of the safe mode setting.	SERVER
safe-mode-unsafe	Set if the safe mode is UNSAFE.	
safe-mode-safe	Set if the safe mode is SAFE.	
safe-mode-server	Set if the safe mode is SERVER.	
safe-mode-secure	Set if the safe mode is SECURE.	
user-home	Home directory of the current user. Resolves to . if the safe mode is SERVER or greater.	/home/user

^[1] Only reflects the last modified time of the source document file. It does not consider the last modified time of files which are included.

^[2] If the SOURCE_DATE_EPOCH environment variable is set, the value assigned to this attribute is built from a UTC date object that corresponds to the timestamp (as an integer) stored in that environment variable. This override offers one way to make the conversion reproducible. See https://reproducible-builds.org/specs/source-date-epoch/ for more information about the SOURCE_DATE_EPOCH environment variable.

Named substitutions

none	Disables substitutions
normal	Performs all substitutions except for callouts
verbatim	Replaces special characters and processes callouts
specialchars, specialcharacters	Replaces <, >, and ϑ with their corresponding entities
quotes	Applies text formatting
attributes	Replaces attribute references
replacements	Substitutes textual and character reference replacements
macros	Processes macros
post_replacements	Replaces the line break character (+)

Counter attributes

[caption=""]
.Parts{counter2:index:0}
|===
|Part Id |Description

|PX-{counter:index}
|Description of PX-{index}

|PX-{counter:index}
|Description of PX-{index}
|===

Parts

Part Id	Description
PX-1	Description of PX-1
PX-2	Description of PX-2

18. Text Replacement

Textual symbol replacements

Name	Syntax	Unicode Replacement	Rendered	Notes
Copyright	(C)	©	©	
Registered	(R)	®	R	
Trademark	(TM)	™	тм	
Em dash		—		Only replaced if between two word characters, between a word character and a line boundary, or flanked by spaces. When flanked by space characters (e.g., a b), the normal spaces are replaced by thin spaces ( ).
ellipses		…	•••	
right single arrow	->	→	\rightarrow	
right double arrow	=>	⇒	\Rightarrow	
left single arrow	8lt;-	←	\leftarrow	
left double arrow	8lt;=	⇐	ŧ	
apostrophe	Sam's	Sam's	Sam's	The vertical form apostrophe is replaced with the curved form apostrophe.



Any named, numeric or hex XML entity reference is supported.

19. Escaping Text

Backslash

Stars is not rendered as bold text.
The asterisks around the word are preserved.
\{author} is not resolved to the author name.
The curly brackets around the word are preserved.

`A\--Z` connects A to Z in monospace using two dashes. The dashes are not replaced by an em dash.

\[[Word]] is not interpreted as an anchor.
The double brackets around the word are preserved.

[\[[Word]]] is not interpreted as a bibliography anchor. The triple brackets around the word are preserved.

In these cases, the backslash character is automatically removed.

Stars is not rendered as bold text. The asterisks around the word are preserved.

{author} is not resolved to the author name. The curly brackets around the word are preserved.

A--Z connects A to Z in monospace using two dashes. The dashes are not replaced by an em dash.

[[Word]] is not interpreted as an anchor. The double brackets around the word are preserved.

[[[Word]]] is not interpreted as a bibliography anchor. The triple brackets around the word are preserved.

In these cases, the backslash character is automatically removed.

Passthrough ("plus for passthrough")

```
`+Text inside {plus} characters+` is not formatted.
However, special characters like +<+ and +>+ are still escaped.
```

Text inside {plus} characters is not formatted. However, special characters like < and > are still escaped.

20. Table of Contents (ToC)

Document with ToC

= AsciiDoc Writer's Guide
Doc Writer <doc.writer@asciidoctor.org>
v1.0, 2013-08-01
:toc:

Document with ToC positioned on the right

= AsciiDoc Writer's Guide
Doc Writer <doc.writer@asciidoctor.org>
v1.0, 2014-08-01
:toc: right



The ToC title, levels, and positioning can be customized.

21. Bibliography

Bibliography with inbound references

The Pragmatic Programmer <<pp>>> should be required reading for all developers. To learn all about design patterns, refer to the book by the "`Gang of Four`" <<gof>>.

- [bibliography] == References
- [[[pp]]] Andy Hunt & Dave Thomas. The Pragmatic Programmer: From Journeyman to Master. Addison-Wesley. 1999.
- [[[gof,2]]] Erich Gamma, Richard Helm, Ralph Johnson & John Vlissides. Design Patterns: Elements of Reusable Object-Oriented Software. Addison-Wesley. 1994.

The Pragmatic Programmer [pp] should be required reading for all developers. To learn all about design patterns, refer to the book by the "Gang of Four" [2].

References

- [pp] Andy Hunt & Dave Thomas. The Pragmatic Programmer: From Journeyman to Master. Addison-Wesley. 1999.
- [2] Erich Gamma, Richard Helm, Ralph Johnson & John Vlissides. Design Patterns: Elements of Reusable Object-Oriented Software. Addison-Wesley. 1994.

22. Footnotes

Normal and reusable footnotes

A statement.footnote:[Clarification about this statement.]

A bold statement!footnote:disclaimer[Opinions are my own.]

Another bold statement.footnote:disclaimer[]

A statement.^[3]

A bold statement!^[4]

Another bold statement.^[2]

23. Markdown Compatibility

Markdown compatible syntax is only available when using Asciidoctor.

Markdown-style headings

Document Title (Level 0)
Section Level 1
Section Level 2
Section Level 3
Section Level 4

Section Level 5

Document Title (Level 0)

Section Level 1

Section Level 2

Section Level 3

Section Level 4

Section Level 5

Fenced code block with syntax highlighting

```
```ruby
require 'sinatra'
get '/hi' do
 "Hello World!"
end
`````
```

require 'sinatra'

```
get '/hi' do
    "Hello World!"
end
```

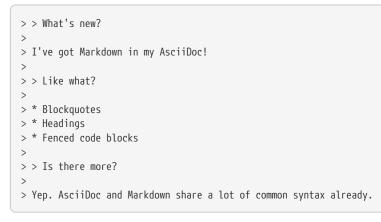
Markdown-style blockquote

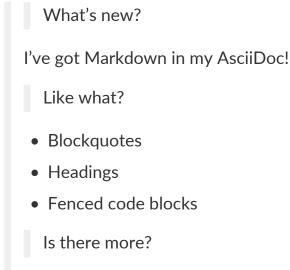
- > -- Thomas Jefferson, Papers of Thomas Jefferson: Volume 11

I hold it that a little rebellion now and then is a good thing, and as necessary in the political world as storms in the physical.

- Thomas Jefferson, Papers of Thomas Jefferson: Volume 11

Markdown-style blockquote with block content





Yep. AsciiDoc and Markdown share a lot of common syntax already.

Markdown-style horizontal rules

----- - -***

24. User Manual and Help

To learn more about Asciidoctor and its capabilities, check out the other Asciidoctor guides and its User Manual. Also, don't forget to join the Asciidoctor mailing list, where you can ask questions and leave comments.